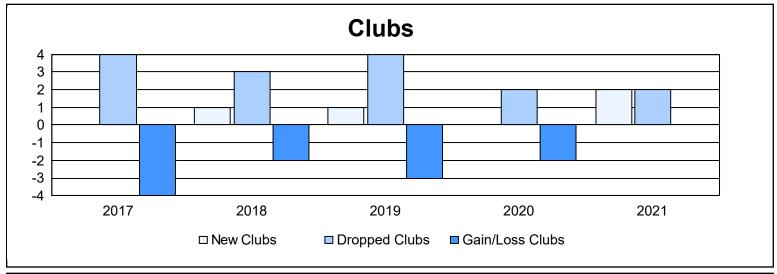
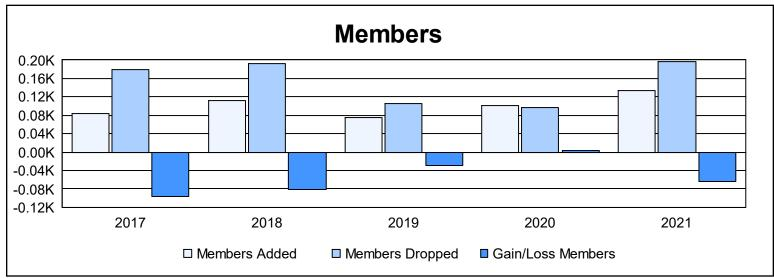
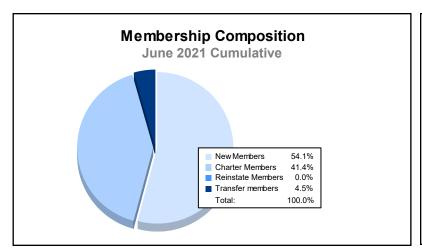
District 118 T

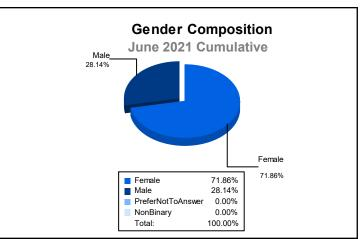
As of June 2021 Cumulative

Year	New Clubs	Dropped Clubs	Gain/ Loss Clubs	New Members	Charter Members	Reinstate Members	Transfer Members	Total Member Added	Total Members Dropped	Gain/ Loss Members
2016-2017	0	4	-4	67	5	1	11	84	180	-96
2017-2018	1	3	-2	79	23	0	10	112	193	-81
2018-2019	1	4	-3	33	33	3	7	76	105	-29
2019-2020	0	2	-2	87	4	9	1	101	97	4
2020-2021	2	2	0	72	55	0	6	133	197	-64
Average	1	3	-2	68	24	3	7	101	154	-53









MBR0065 Page 2 of 2 5/10/2022 2:54:16AM